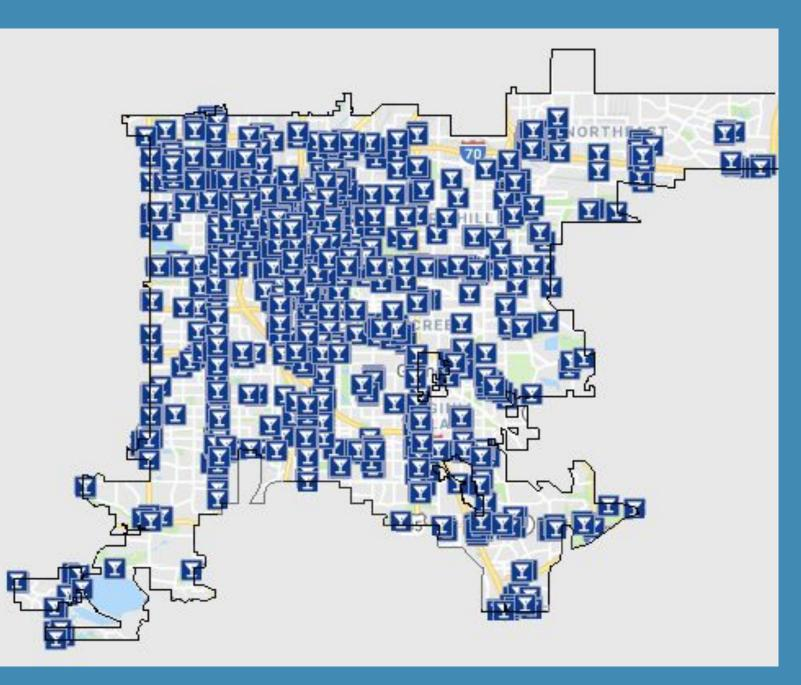
NEIGHBORHOOD ENGAGEMENT THROUGH ONLINE Petitioning





LIQUOR LICENSES IN DENVER

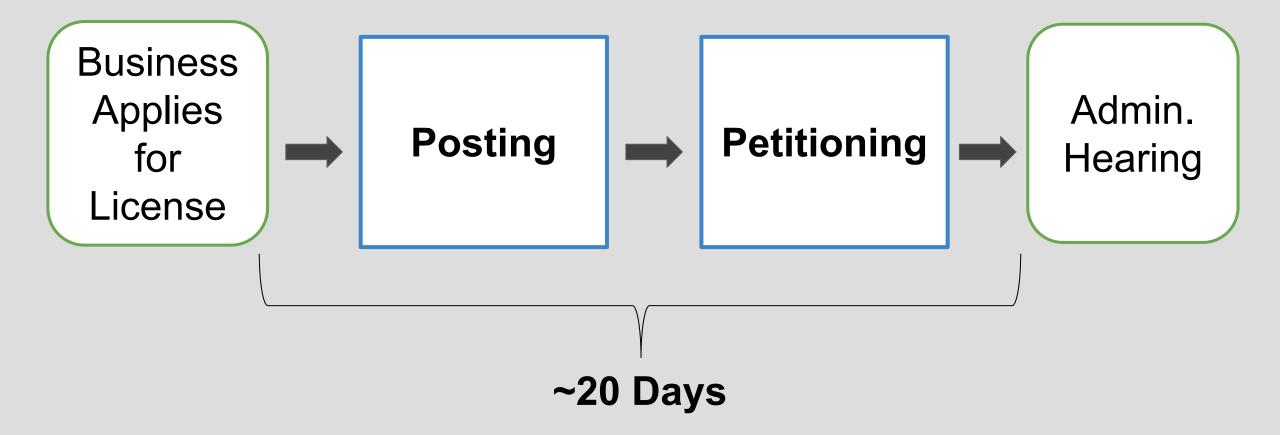
As of June 2018



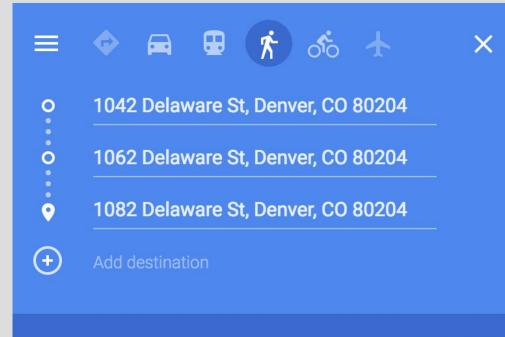
Current Process



Current Process



Manual Verification



Open with 👻 cyllen St Park S Logust St St Pky 0 2 AT NL 103 Niadara St 3 One 6 Oneida Way S Ongida St Folio EWals Olive Way S Pontiac Way Poplar Way 5 Queb Roslyn S Rosema yracuse S **ighla** Jackie Robinson 3187 •

OPTIONS

















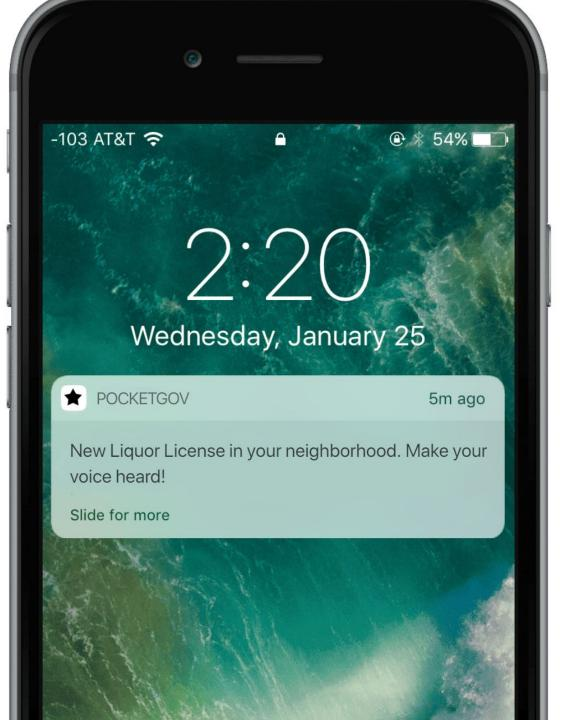


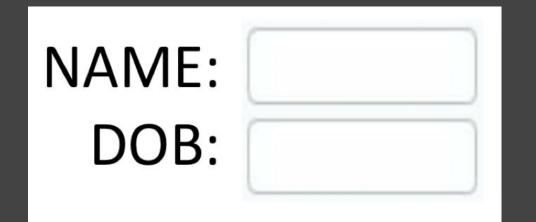


SOLUTION:

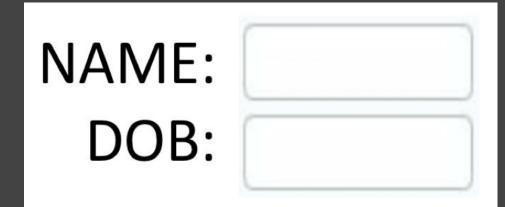
Signs Easier to Read & in Spanish

Online Petitions



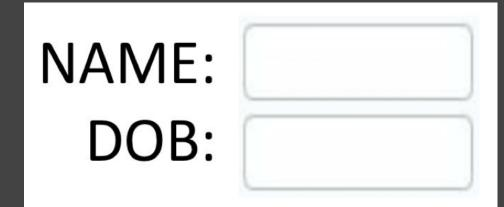


Verification Process



Verification Process





Verification Process





Estimated Costs & Savings

Up-Front Cost

• Web Development: \$86,000

Annual Savings

- City Labor: \$6,200
- Community Paper & Printing: \$500
- Petition Circulation: \$30,000

Total Community Savings: \$36,700 per year

Benefits

- Broader Reach
- Saves Time
- Instant Results
- Easier Access





Team Hearings

Emily Backus, Denver Dept. of Public Health & Environment Bobby Dishell, University of Colorado Law School Kristina Heyl, Colorado Department of Human Services Shelby Johnson, Denver Public Schools

THANK YOU TO OUR SPONSORS, MENTORS, AND CONTRIBUTORS!

References

- 18% Denver Residents are Native Spanish Speakers Reference: U.S. Census Bureau via www.datausa.io, 2015
- Map of Denver Liquor Licenses: Denver Open Data Catalogue
- Elections Info: Denver Elections Division eSign Overview
- DMV Statistics: Dave Edinger, Chief Innovation Officer and Chief Information Officer, City of Denver

Photo Credits: Alexandre Godre, Toa Heftiba, Nickey Kolev on Unsplash; rawpixel <u>ErikaWittlieb</u> on Pixabay; patrickmckinneyillustration.com;